





Preventing Theft

spniblind for apartment Safety rules

Prevention

- and emergency exits are not blocked. • If you live in an apartment building, make sure stairways
- Never throw a lit cigarette from a balcony. The wind • Locate fire alarm and pulls, extinguishers and fire hoses.
- Put cigarette butts in a metal container with a metal lid. could blow it into a lower window.
- Municipal bylaws may prohibit barbecue use on your Don't put cigarette butts in potted plants.
- your area. apartment or condo balcony. Check regulations within

- with hot gases and smoke, and the controls could . Never use an elevator during a fire. The shaft could fill α τρε ενεπέ οτ πέε
- could open onto a hallway full of flames and smoke. malfunction or stop working. Also, the elevator doors
- is hot, do not open it. If smoke is coming from underneath, Before exiting your unit, carefully feel the doorknob. If it
- Remember that smoke generally rises. It may therefore block the crack with damp towels.
- or on a balcony. be easier to breathe at floor level near an open window
- When leaving your unit, close the windows and doors if
- you can.

ן אסמג כןסנעקצ כמנכע עגק

- Stop where you are. Do not run; movement may
- Drop to the ground. intensify the flames.
- Protect your face with your hands or a damp cloth. Roll in a rug, blanket or coat to smother the flames.

ιεδίετυν ου fire logbook. Remember to keep records of each self-check in a

servicing has not passed (typically every 12 months). The date for the next professional inspection or gauges) is normal.

• The pressure shown on the manometers (pressure

Discharge valves show no sign of degradation,

Perform a self-check of your fire extinguisher every

of the fire.

aiming toward the base

Sweep from side to side,

corrosion, leakage or obstruction.

Tamper seals are not broken or missing.

• The fire extinguisher is still in position.

30 days to ensure ...

Squeeze the lever.

Aim downward.

Pull the pin.

- Turn off space heaters when leaving a room.

• Do not plug too many appliances into a single outlet.

• Do not use extension cords on a permanent basis.

Never run electrical cords under furniture or rugs,

• Be mindful of flickering lamps, bare wires, burning

- 💧 Get rid of combustible waste
- including paints or solvents you no longer need or use. • Regularly dispose of anything that could cause a fire,

combustible materials and space heaters.

Leave at least one metre (three feet) between

where they may be crushed or even cut.

Ask children to let you know when they find

for heating, thereby increasing the possibility of

Be vigilant during the winter months when your

turnace, water heater/boiler or wood stove is used

Make sure carbon monoxide detectors are installed

Association (CSA) or Underwriters Laboratories of

Choose a detector certified by the Canadian Standards

carbon monoxide in your home.

odours and open circuit breakers.

• Do not leave combustibles in the furnace room.

ərəfaən əsaqa rof əsaqa wolla 💧

💧 Be careful with electricity

Never smoke in bed.

are for adult use only.

🎍 Be careful if you smoke

💧 Hide matches and lighters

near bedrooms.

Canada (ULC).

💧 Install carbon monoxide detectors

้อามากการเป็น

put out a fire on your own. Make sure there are no ashes or butts on or around or have someone call for you before attempting to Moisten cigarette butts before disposing of them. Know how to use your fire extinguisher. Call 911 Use only wide, stable ashtrays. extinguisher should only be used for small fires. used for different types of fires. Remember that a fire ratings; in other words, the same extinguisher can be matches or lighters. Remind them that such items

- Most residential extinguishers have multi-class
- fuse boxes, conductors and other electrical sources For fires originating from electrical wiring, overheated
- Class C Electrical Equipment liquids like gasoline, kerosene, grease, paint and oil
- For fires originating from flammable or combustible Class B - Flammable and Combustible Liquids
- materials like wood, paper, cardboard and plastic For fires originating from ordinary combustible Class A – Ordinary Combustibles
- as important to ensure you have the right type. extinguisher in your home, but it's just You should have at least one fire



Did you know?

According to Statistics Canada, break-ins

in Canada. In most cases, burglars require

very little time to break in.

account for a large portion of property crime

Protect yourself against fire and



and newspapers, keep your sidewalk and driveway clear, and park his or her car in your driveway. You can also request that mail deliveries be stopped or re-routed to a different address until you return.

A few simple rules to help prevent theft

- Ask a trusted neighbour or friend to collect your mail
- on a random setting. They are inexpensive and make
- Consider light switch timers, especially multiple timers
- your home appear lived in.

detectors may deter burglars from targeting your home.

and gardening or snow removal equipment, and be sure

to lock your shed. Closely trim trees and shrubs to keep

• If loading luggage into your car, do so in your garage

• Leave curtains and/or blinds as you would normally

keep them while at home but be sure to store any

jewellery, valuables and important paperwork out of

Noticeable changes in your home's typical appearance

conversations, in emails or on social networking sites.

sight or in a home safe or bank safety deposit box.

• Don't announce your vacation plans in casual

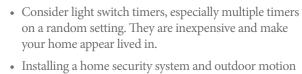
if possible, so you don't alert potential thieves you are

• Inspect your home before you leave. Put away bicycles

your house in plain view.


may hint that you are away.

leaving.









- Common causes of fire are carelessness or accidents
- equipped with smoke detectors.
- operating condition. And many homes are still not • Some installed smoke detectors may not be in good

- - Did you know...?

these tragedies could be avoided. thousands of dollars in damage. Some of

εας λεαι, fires claim many lives and cost

Did you know?

Double-hung windows

For double-hung windows,

drill a downward-angled

hole through the first sash

and about halfway through

the second. Immobilize the

Sliding windows

Sliding windows can be

the two sashes. Place a

secured with a pin through

length of wood in the tracks.

If you frequently open the

window, fasten the pin to

the sash with a chain.

pin into the hole.

windows by inserting a large

Sinoitesev ro priod

you're away for the holidays.

properly.

installed.

may be dangerous.

materials in plain view.

Don't leave Christmas tree or wreath lights on while

to your home to ensure the heating system is working

• In the winter, have someone you trust make daily visits

electronics. Some may become excessively hot, which

Unplug TV sets, small appliances, computers and other

elevated or exposed site, consider having a lightning rod

ensure that telephone wires, television cables and other

• Don't tempt arsonists by leaving solvents and combustible

Never store propane tanks or canisters (empty or full)

in a ventilated location far from any ignition source.

To prevent a fire or power surge caused by lightning,

outdoor devices are grounded. If your home is built on an

A few simple rules to help prevent fire

Peephole

A peephole lets you see who

is at your door. Give children

answer the door when you're

specific instructions not to

not home. Chain bolts may

seem like a good idea but

good shove can easily break

Patio doors are vulnerable

as they can be lifted and

removed without much

in the upper track. Drill

effort. Install a plate or screw

holes in the frame at the top

and bottom to insert bolts.

Get into the habit of sliding

the bolts into place when the doors are closed. A piece of

wood in the track may add

further security.

once the door is open, a

Patio doors

the latch.

- the basement and attic. Flammable materials like Remove all combustible and flammable materials from

be properly stored in an approved container and placed

- thinners, gasoline, paint and industrial cleaners should

Install smoke detectors outside bedrooms and on

🌒 Check your smoke detectors

not home.

handles.

🌒 🕺 Use your kitchen safely

call for help.

per room.

nelq noiteuseve erf e drildete3 👅

ends in the fall.

.shin months.

.teub to

without warning.

room for a few seconds.

they must get out and stay out.

Don't leave your dishwasher running when you're

When cooking or baking, do not let children get

turning a pot and to prevent children from reaching it.

• Turn pot handles inward to reduce the risk of over-

Wear close-fitting clothing that won't catch on pot

• Use an electric frying pan or deep fryer approved by

unattended. Turn off the stove even if you leave the

When cooking, don't leave anything on the stove

Remind family members that in the event of a fire,

• Decide on a place where you can meet outside and

• Draw a diagram of your home, indicating two exits

when daylight savings time begins in the spring and

Replace batteries at least once a year or, better yet,

Test smoke detectors monthly and clean them every

Do not use rechargeable batteries, as they can fail

Never paint over smoke detectors. Keep them clear

each floor of your home, including the basement.

Replace smoke detectors every 10 years.

Practise crawling to avoid heat and smoke.

Hold fire drills with family members.

the Canadian Standards Association (CSA).

• Unplug small appliances when not in use.

within one metre (three feet) of the stove.

carbon monoxide poisoning

Garage door

Always leave your garage

door closed. If you plan to

be away for a while, padlock

leave the garage door opener

in your car; store it in your

W Reinforce your doors

The ideal doors have a solid

moulding on either side of

the lock. If your door is

hollow, consider having it

replaced. One good kick

may be enough to break

A front door that opens

outward has hinges accessible from outside. To make them impossible to remove, flatten both ends of the pins or

insert a screw in the centre.

your door down.

Front door

core, with solid frame

nouse instead.

the door tracks. And don't

Call us.

Alberta

www.ibc.ca







Questions about insurance?

British Columbia, Saskatchewan and Manitoba Toll-free: 1-877-772-3777 ext. 222 Hours: M-F 9:00 a.m. – 4:00 p.m.

Toll-free: 1-800-377-6378 <u>Hours: M-F 8:00 a.m. – 4:00 p.m.</u>

Toll-free: 1-800-387-2880 Hours: M-F 8:00 a.m. – 5:00 p.m.

Quebec Toll-free: 1-877-288-4321 Hours: M-F 8:30 a.m. – 4:30 p.m.

Atlantic Toll-free: 1-800-565-7189 ext. 228 Hours: M-F 8:30 a.m. – 4:30 p.m.

www.getintheknow.ibc.ca

🈏 @InsuranceBureau

You youtube.com/insurancebureau

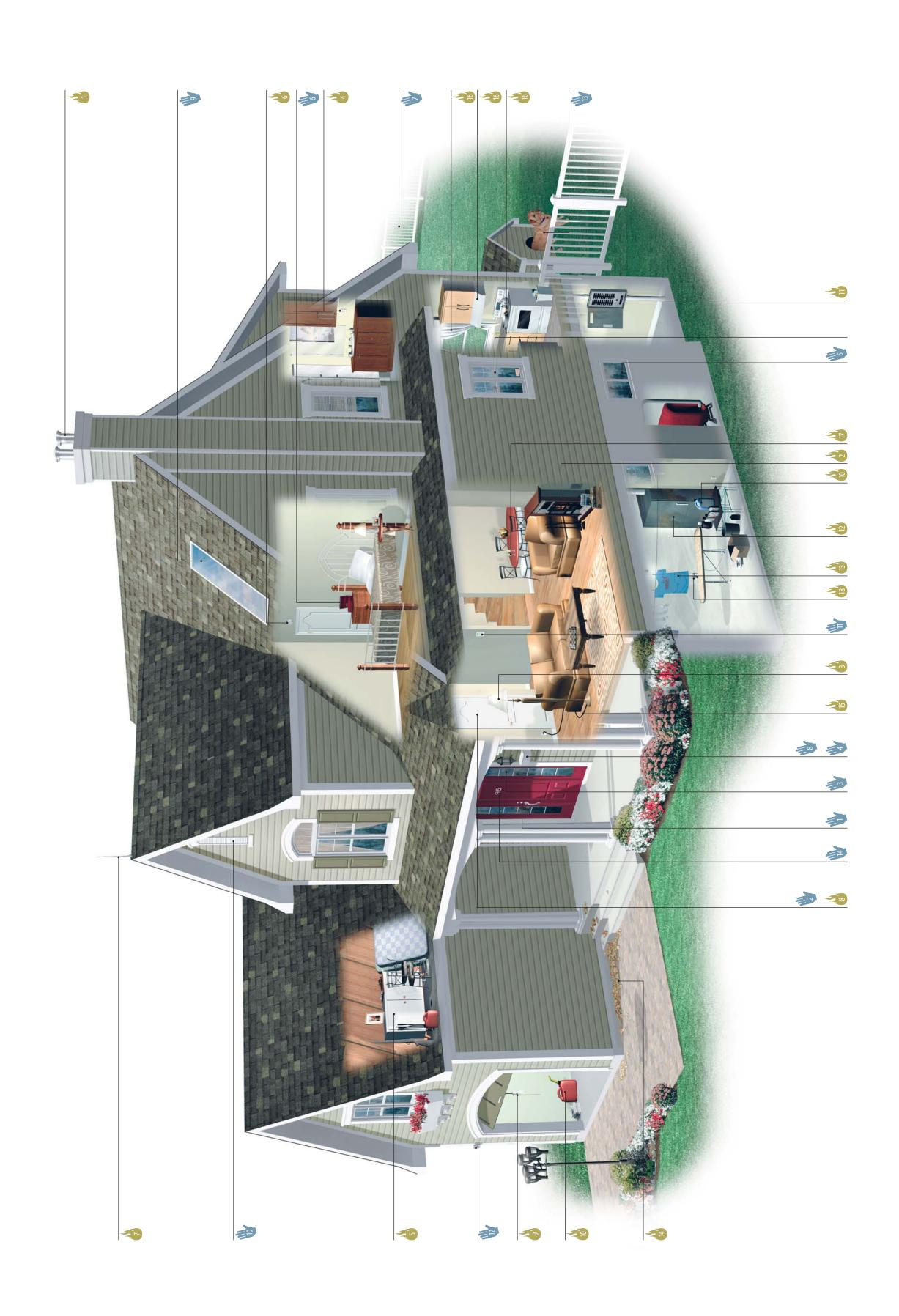
Insurance Bureau of Canada is the national trade association for Canada's private home, car and business insurers.



2014 Insurance Bureau of Canada. All rights reserved

formation provided in this brochure is intended for educational and informatio nformation is applicable to your circumstances.





- Frequently inspect and clean chimney flu particularly when burning oil, coal or wood. .__
- A fireplace screen prevents sparks from hitting th floor and rugs. 2.
- Don't install a bulb with a higher wattage than the maximum indicated on the fixture. с.
- upters is a go Installing ground fault circuit ir idea. 4.
- cluttered attic creates perfect conditions for a fulutter such as clothing, boxes, books, magazines nd newspapers not only fuels a fire but prevents refighters from gaining access to extinguish the ames. 5.
- Install smoke detectors and carbon monoxide detectors outside bedrooms and on each floor <u>.</u>
- A lightning rod may be a wise investment if home is built on an elevated or exposed site ~
 - Your garage should be separated from the livin quarters by a fire-resistant self-closing door. ÷.
 - Your garage should have properly wired light fixtures with a switch rather than makeshift installations with an extension cord. 9.

- 11. Ensure your fuses and circuit breakers work propulaspect aluminum wiring periodically.
- 12. If your home has a heating boiler, have it inspected and cleaned frequently. Do not block the air vent o damper. If your home has an oil tank, have it inspecte periodically to ensure it is airtight so fuel oil does not overflow or leak. periu not over
- lint from the lint trap of your cloth the exhaust line clean. 13. Remove excess liv dryer and keep th
 - 14. Don't let dry leaves and debris collect near the outside wall of your home, particularly if you hav wood or vinyl siding.
- Have enough electrical outlets to avoid overloadi the use of extension cords. If an extension cord is needed, don't run it under a rug. 15.
 - 16. When cooking, keep pot handles turned inward over the stove. Remove greasy buildup from the range hood and the filters. Keep curtains pulled back from any heating elements on the stove.
 - ed ca 17. Don't leave lighte overnight.
- on or hair straightening iro . Don't leave a clot unattended. 18.

J

- Take the time to research the best locks for your home. Consult a locksmith. If you have just moved into your home, replace the locks.
 - The door connecting your home to your garag should be as solid as your exterior doors. 5
 - Glass panels in doors should be replaced with break-resistant plastic panels or reinforced with
- If you have a mail slot in your front door, check tl its location and size do not pose a security issue. Install an outside mailbox, if possible. 4
- If you place grills on your windows, fasten them from the inside with easily removable pins so you can still get out in an emergency, such as a fire. Locking windows are a good investment. 5.
 - Keep your valuables in an unpredictable spot. Check with your local police department for any programs available to help mark your valuables, discourage theft and identify stolen property. <u>.</u>
 - High fences may be harder to climb but may als hide a burglary in process. Consider a fence tha gives police or neighbours a clear view of your home's exterior. Ч.

- Don't display your name on the front door or mailbox It helps anyone who may want to phone to see if you're at home. <u></u>
- If you have skylights, make sure they are installed securely and equipped with a locking device simi to that on your doors. 9.
 - 10. Vents and all other openings should be with secure locking devices.
- 11. An alarm system is an effective means of prevention. Once installed, have regular inspections conducted to ensure it works properly. Ensure your system has a backup source in the event of a power failure.
- e appe 12. Light switch timers make your ho in, even when you're on vacation.
 - ple "BEWAF 13. Barking dogs deter burglars but a sin OF DOG" sign may also do the trick.
- 14. Make sure your house number is clearly visible not only on the front of your home but also on the back so that police can find your home quickly and easily.

Don't store gasoline, solvents, waste or other flammable materials near a furnace or in yo garage. Store them in an outbuilding away from your home. 10.



🎽 @Insur ∭ youtub



Insurance Bureau of Canada is the national trac association for Canada's private home, car and business insurers.

